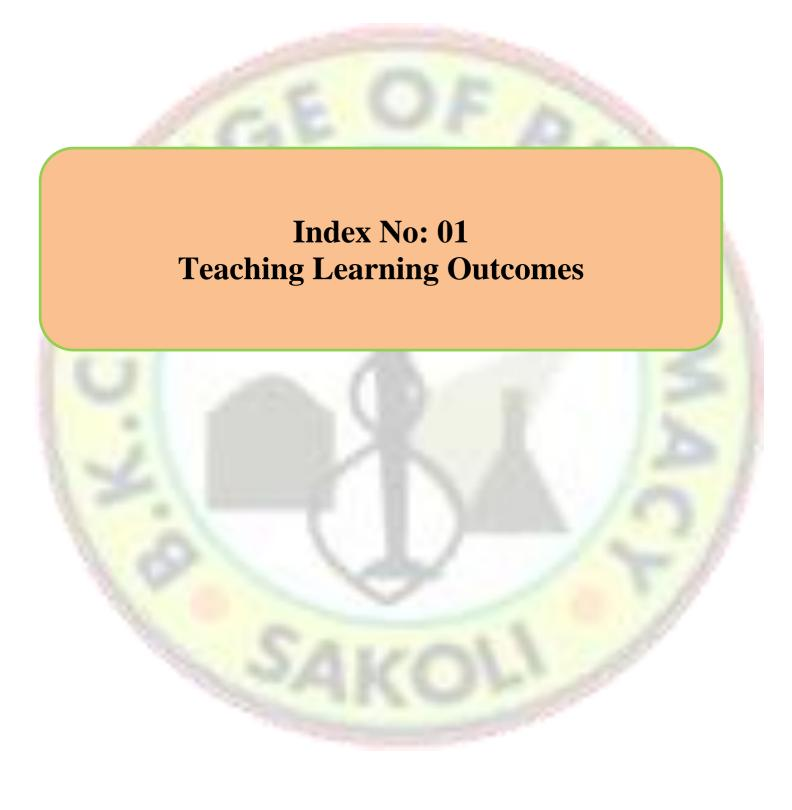
Key Indicator:	Internal Quality Assurance System
6.5.1:	Internal Quality Assurance Cell (IQAC) has contributed significantly for institutionalizing the quality assurance strategies and processes. It reviews teaching learning process, structures & methodologies of operations and learning outcomes at periodic intervals and records the incremental improvement in various activities
File Description	Any additional information



6.5.1: Internal Quality Assurance Cell (IQAC) has contributed significantly for institutionalizing the quality assurance strategies and processes. It reviews teaching learning process, structures & methodologies of operations and learning outcomes at periodic intervals and records the incremental improvement in various activities

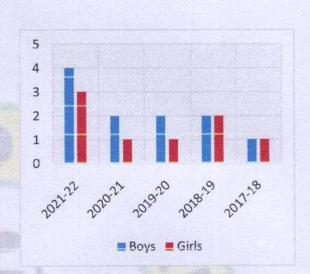
Sr. No.	Details of Documents	Page No.
1	Teaching Learning Outcomes	3 -7
2	Process Flow Charts	8-17



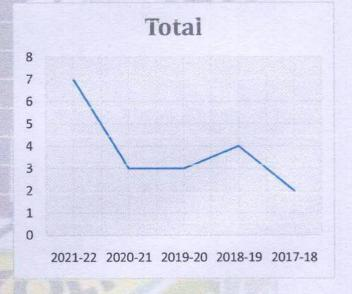


GPAT Result of Last Five Year

Year	Boys	Girls	Total
2021-22	4	3	07
2020-21	2	1	03
2019-20	2	1	03
2018-19	2	2	04
2017-18	1	1	02



	Total Qualified Students
Year	
2021-22	07
2020-21	03
2019-20	03
2018-19	04
2017-18	02





GPAT Qualifies students list 2021-22

Sr No	Name of Students
1	Nishi K. Yadao
2	MayurY. Lade
3	PiyushY. Neware
4	Deep L. Selokar
5	Tejaswini S. Patle
6	Himani A. Raut
7	Aman P. Badole

GPAT Qualifies students list 2020-21

Sr No	Name of Students
1	Adesh L. Fasate
2	Bhairavi K. Chavhan
3	Anil M. Sori

GPAT Qualifies students list 2019-20

Sr No	Name of Students
1	Shubham K. Marbade
2	Kanchan T. Sawarkar
3	Bhuwan B. Markam



6.5 Internal Quality Assurance System

GPAT Qualifies students list 2018-19

Sr No	Name of Students	
1	Pallavi N. Chaudhari	
2	Kanchan T. Sawarkar	
3	Sushil V. Kumbhare	
4	Chandrashekhar S. Badole	

GPAT Qualifies students list 2017-18

Sr No	Name of Students
1	Pranay K. Kore
3	VanashriY. Tawade



Bajiraoji Karanjekar College of Pharmacy, Sakoli

Result Analysis of Last Five Year

Year	Number of students appear in final year examination	Number of students pass in final year examination	Average pass percentage = total no. of final year pass students in exam / total no. of final year
2017-18	61	54	88.52
2018-19	56	36	64.28
2019-20	60	60	100
2020-21	69	69	100
2021-22	76	76	100

DETAIL OF FIRST CLASS AND DISTINCTION ACHIEVING STUDENT (Last Five Year)

Student performance

Year	Girls	Boys	Total
2017-18	37	16	53
2018-19	23	13	36
2019-20	32	28	60
2020-21	46	23	69
2021-22	49	27	76

Number of student achieving First class

Student performance

Year	Girls	Boys	Total
2017-18	01	00	01
2018-19	00	00	00
2019-20	31	28	60
2020-21	46	23	69
2021-22	41	24	65

Number of student achieving distinction



